

2017 Annual Conference

Thursday, 8 June 2017

ABN: 21 074 287 406 | AFS Licence No. 241266

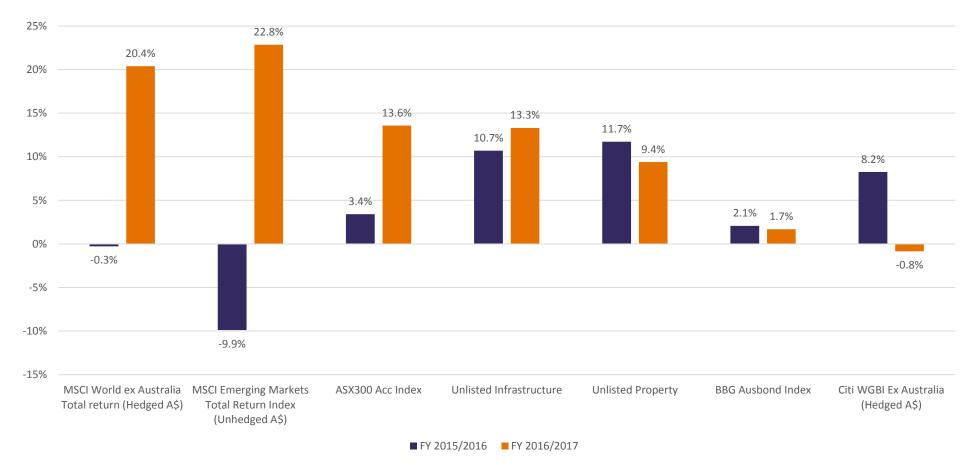


Around the World in 60 Minutes

Global market views and analysis

ABN: 21 074 287 406 | AFS Licence No. 241266

Asset class returns



Asset class returns

Unlisted infrastructure returns are to March 2017, unlisted property is up to January 2017.



Question - Twelve month return forecast

(Click on "Polls" in this session from the Agenda on your App)

What will the median SuperRatings Balanced Fund (60-76) return be in a year's time?

- Between -5% and 0%
- Between 0% and 5%
- Between 5.1% and 10%
- Between 10.1% and 15%
- More than 15%





Question - Asset class forecast

(Click on "Polls" in this session from the Agenda on your App)

What will be the best performing asset class in a year's time?

- Multi-Asset Strategies
- Property & Infrastructure
- International shares (EM)
- International shares (DM)
- Australian shares





Question - US political outlook

(Click on "Polls" in this session from the Agenda on your App)

Will Donald Trump last a full term in the Presidency?

- Not sure
- No way
- Yes he will "Make America Great Again"
- Yes but it will be a disaster
- It won't matter for financial markets





Question - Outlook for emerging market equities

(Click on "Polls" in this session from the Agenda on your App)

In the coming 12 months do you expect to...

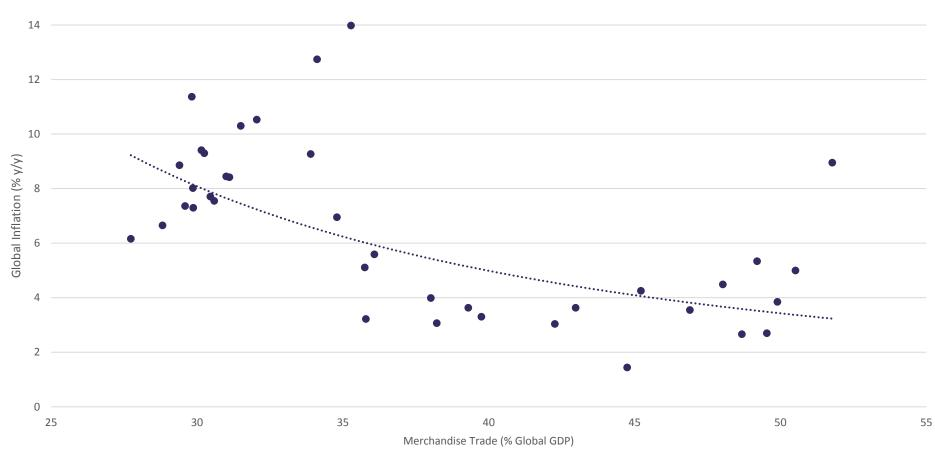
- No change
- Increase allocation
- Reduce allocation
- Have no dedicated allocation





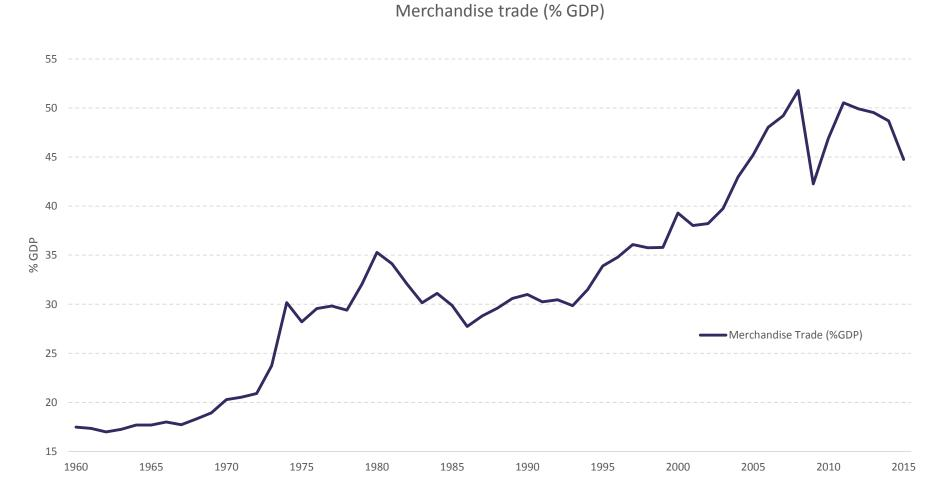
Global trade and inflation (1976-2015)

Global trade and inflation (1976-2015)



Source: Datastream, Frontier





Source: Datastream, Frontier

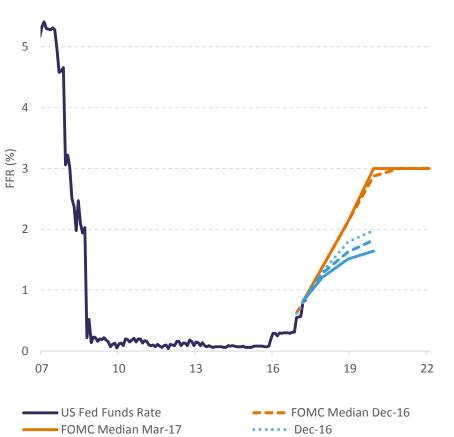


Long term assumptions of the neutral Fed Funds rate are very low

Fed Funds actual and forecast



Effective real Fed Funds rate based upon core inflation



Latest (12-Apr)

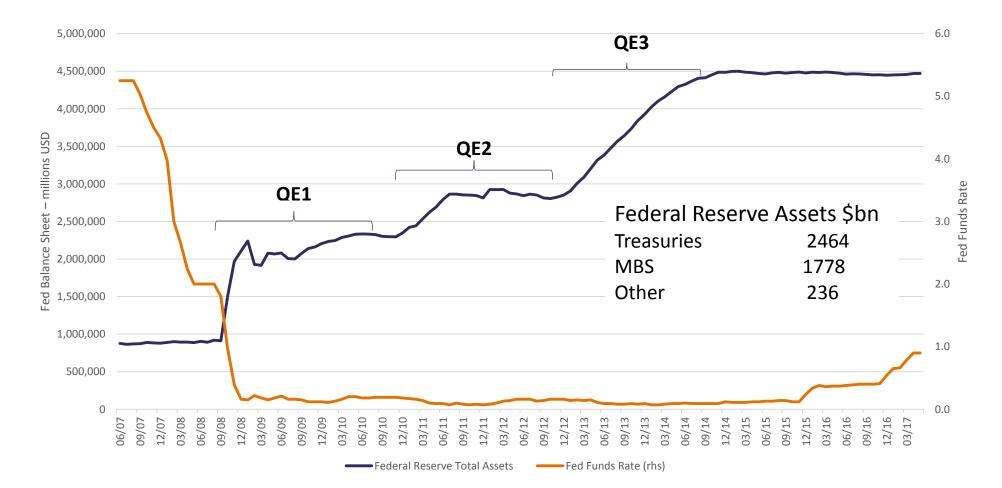


-- Mar-17

6

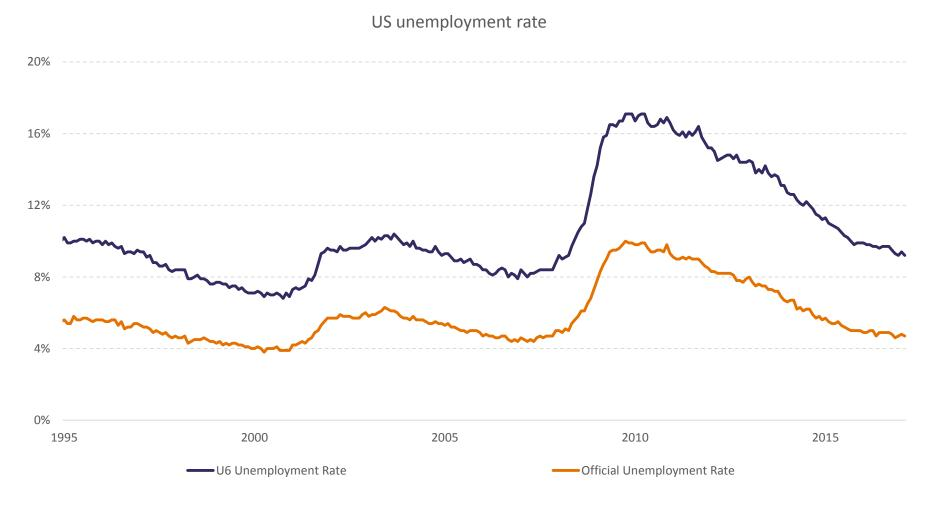
FOMC task; raise the target Fed Funds rate and reduce the balance sheet

Federal Reserve asset balance and the Fed Funds rate 2007 to present





Global spare capacity



Source: Datastream, Frontier



Question - Aussie dollar forecast

(Click on "Polls" in this session from the Agenda on your App)

Where will the AUD be against the USD in a year's time?

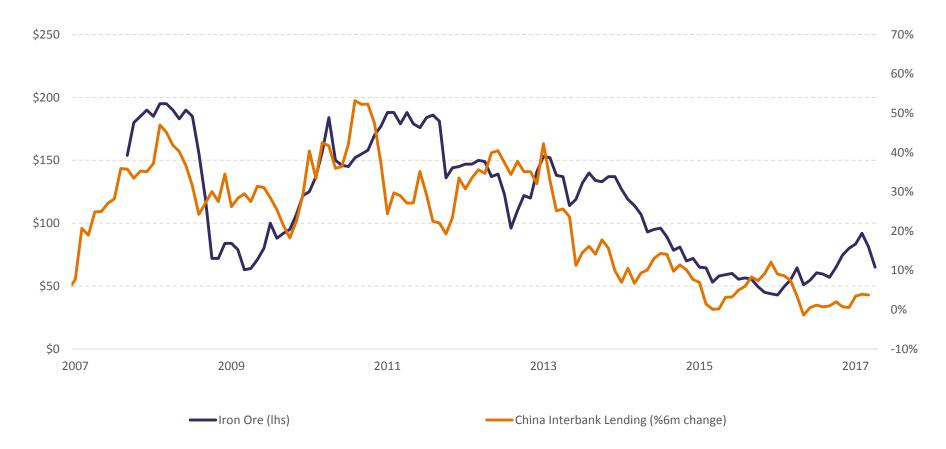
- Over 0.85
- Between USD .78 and 0.85
- Between USD .72 and 0.78
- Between USD .65 and 0.72
- Less than USD .65





Commodities

China's interbank lending vs iron ore price

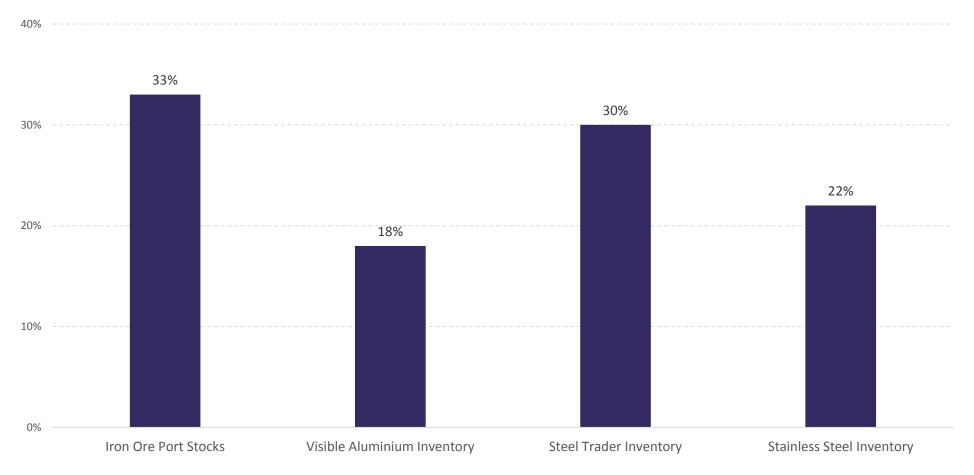


Source: Datastream, Frontier



Commodities

Annual growth in current Chinese resource inventories



Source: Macquarie Research, SHFE, Mysteel, Frontier



Frontier Advisors

Level 16, 222 Exhibition Street

Melbourne, Victoria 3000

Tel: +61 3 8648 4300

www.frontieradvisors.com.au

@frontier_adv

