Monthly Market Snapshot

MARCH 2020

The Monthly Market Snapshot publication provides commentary on the global economy and the performance of financial markets



Market Commentary

Global equity markets continued to fall sharply as the COVID-19 outbreak evolved into a global pandemic. While the outbreak decelerated in China, the number of cases in other countries approached 900,000 by the end of March. To counteract the contagion, governments across the globe have proceeded with the implementation of stricter quarantine measures on travel, social distancing and closure of educational institutions and non-essential businesses. A global recession this year now seems likely, with debate now focusing on the depth and duration rather than IF it will occur.

Economic activity in China data shows some signs of improvement in March with PMI data rebounding from a record low PMI. Retail data show sales were down 20% in February, and while there has been signs of an increase in activity over March, they remain below typical levels. Authorities eased credit conditions in an attempt to avoid large increases of unemployment and nonperforming loans that would subsequently impact heavily on economic conditions. China's coal consumption remains 20% below the usual average for this time of year. The key area to watch in coming months will be whether or not a new wave of infections occur as quarantine measures are relaxed as infection rates slow.

Globally, aggressive monetary and fiscal policy have continued throughout March as governments attempt to curb the negative impacts of COVID-19. This included the Federal Reserve cutting policy rates to close to zero, the Reserve Bank of Australia indicating that the cash rate would stay at a very low level for a prolonged period, and the ECB announcing its intention to introduce a debt-buying program.

Domestically, the Australian Government announced broader quarantine measures including state border closures and tighter travel restrictions. As a result, Australian equities continued to follow the trend of the global equity market, producing negative returns over the month. The RBA indicated it was developing a complementary program of support for non-bank financial institutions, small lenders, and the securitisation market which would be implemented by the Australian Office of Financial Management (AOFM). The RBA advised that it was not possible to provide updated forecasts for the economy given the high uncertainty of COVID-19, but Australia would be likely to experience a material contraction in economic activity across the March and June quarters and potentially longer. Crude oil and commodity prices were the worst performers over the month with the oil price falling more than 60 percent since January 20. This continues to impact the Australian dollar, which depreciated further against major currencies over the month.

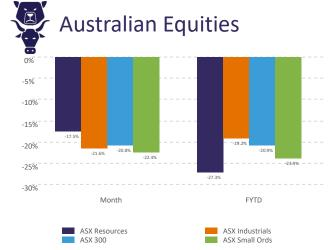
US economic conditions fell sharply as the number of COVID-19 outbreaks exceeded any other country. A stimulus package equating to 10% GDP was announced over the month which in turn increases jobless benefits for the coming months. The jobless claims exceeded 6 million, a historical high. The other key development in the US is the Democratic Party presidential primaries, with the announcement of Bernie Sanders suspending his campaign and bowing out to Joe Biden.

In Europe, France, Spain and Germany joined the Italians in enforcing nation-wide quarantine restrictions and expansive fiscal support. Composite PMI for the Euro area dropped sharply in March, and has now contracted for 14 consecutive months. Japan confirmed that the summer Olympics would be postponed to 2021 and announced school closures in an effort to contain its domestic COVID-19 outbreak. Services PMI experienced its lowest-ever level at 28.4, while the manufacturing index fell 3 points to 44.8; the lowest since the global financial crisis.

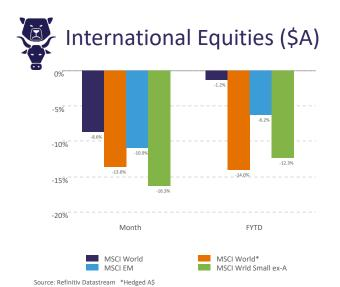
Bond markets delivered fairly neutral returns in March, impacted by ongoing easing monetary policy and continued uncertainty about the severity and duration of the coronavirus outbreak.

Listed property and infrastructure followed the broader equity markets in March and fell sharply over the month.

March 2020



Source: Refinitiv Datastream



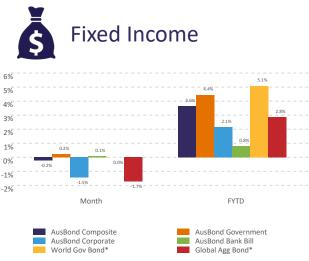
China

TIER

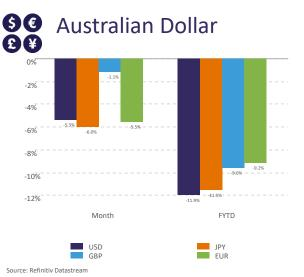
Source: Refinitiv Datastream

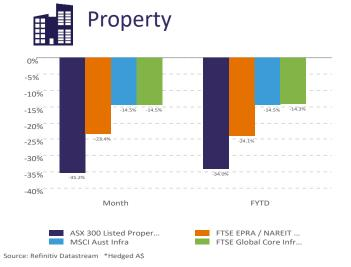
FRON

ADVISORS



Source: Refinitiv Datastream *Hedged A\$





Details of the indexes are in the table on the next page

March Monthly Market Snapshot / 2 © Frontier Advisors

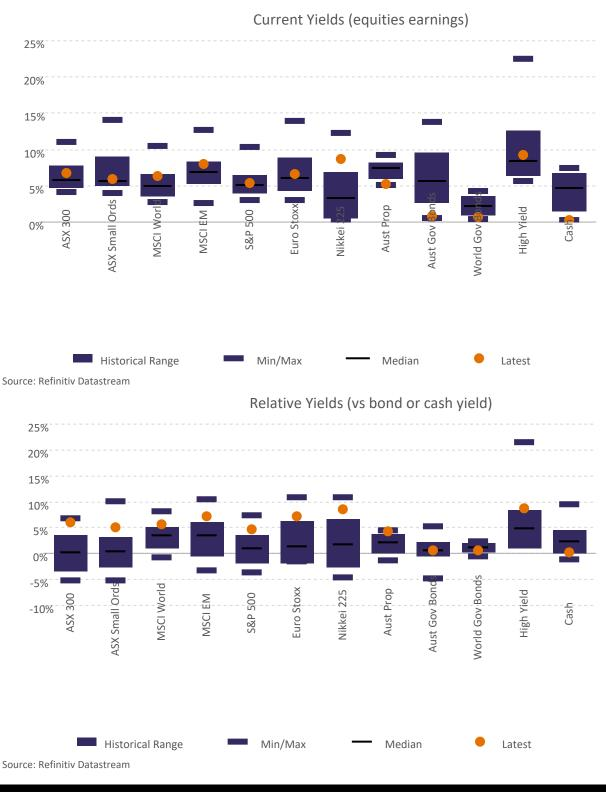
IVIC	irch 2020	Index value	Month	3 months	FYTD	1 year
Ì	Australian Equities					
	S&P/ASX 300 Accum. Index	54,885	-20.8%	-23.4%	-20.9%	-14.5%
	S&P/ASX 300 Accum. Industrials Index	109,870	-21.6%	-22.2%	-19.2%	-12.1%
	S&P/ASX 300 Accum. Resources Index	43,769	-17.5%	-28.0%	-27.3%	-23.6%
	ASX Small Caps Accum. Index	6,317	-22.4%	-26.7%	-23.9%	-21.0%
	International Equities					
	MSCI World ex-Aus Index (\$A)*	10,088	-8.3%	-9.0%	-0.7%	4.4%
	MSCI World ex-Aus Index (Hedged \$A)*	1,516	-13.4%	-21.1%	-14.0%	-11.1%
	MSCI Emerging Markets Index (\$A)*	659	-10.9%	-12.3%	-6.2%	-4.5%
	MSCI World ex-Aus Small Cap Index (\$A)	511	-16.6%	-19.8%	-13.3%	-11.0%
	US (S&P 500 Index in USD)	2,585	-12.5%	-20.0%	-12.1%	-8.8%
	United Kingdom (FTSE 100 Index in GBP)	5,672	-13.8%	-24.8%	-23.6%	-22.1%
	Japan (Nikkei 225 Index in JPY)	18,917	-10.5%	-20.0%	-11.1%	-10.8%
	Europe (Stoxx 50 Index in EUR)	2,787	-16.3%	-25.6%	-19.8%	-16.9%
	China (Shanghai Composite Index in CNY)	2,750	-4.5%	-9.8%	-7.7%	-11.0%
	AUD versus					
50 20	USD	0.61	-5.7%	-12.6%	-12.7%	-13.6%
9€	JPY	66.85	-6.0%	-12.2%	-11.5%	-14.8%
	GBP	0.50	-1.1%	-6.3%	-9.6%	-7.7%
	EUR	0.56	-5.5%	-10.4%	-9.2%	-11.2%
	Property					
	ASX 300 Listed Property Trusts Accum. Index	38,103	-35.2%	-34.3%	-34.0%	-31.3%
	FTSE EPRA / NAREIT Dev. Index (Hedged \$A)*	2,118	-23.4%	-28.6%	-24.1%	-24.5%
	Oil and Commodities					
	Crude Oil (\$/bbl)	20	-54.2%	-66.5%	-65.0%	-65.9%
	Copper Spot (\$/tonne)	4,939	-12.1%	-19.7%	-17.4%	-23.9%
	Gold Spot (\$/ounce)	1,597	1.6%	4.0%	11.1%	19.7%
	Australian Fixed Interest					
	Bloomberg AusBond Composite Index	10,546	-0.2%	3.0%	3.6%	6.8%
	Bloomberg AusBond Government Index	11,159	0.2%	4.1%	4.4%	8.0%
	Bloomberg AusBond Corporate Index	10,625	-1.5%	0.7%	2.1%	4.9%
	Bloomberg AusBond Bank Bill Index	9,010	0.1%	0.3%	0.8%	1.2%
C	Global Fixed Interest					
	FTSE WGBI ex-Aus (Hedged \$A)	2,594	0.0%	3.9%	5.1%	8.1%
	Barclay's Global Agg. Bond Index (Hedged \$A)	-	-1.7%	1.3%	2.8%	5.6%
C	Fixed Income (yields) as at	31-Mar-20	29-Feb-20	31-Dec-19	30-Jun-19	31-Mar-1
	Australia Bank Bill	0.36	0.80	0.91	1.21	1.77
	Australia 10-Year Government Bond	0.76	0.82	1.37	1.32	1.78
	US 10-Year Government Bond	0.67	1.15	1.92	2.01	2.41
	UK 10-Year Government Bond	0.36	0.44	0.82	0.83	1.00
	Germany 10-Year Government Bond	-0.47	-0.61	-0.19	-0.33	-0.07
	Japan 10-Year Government Bond	0.02	-0.15	-0.01	-0.16	-0.08

Source: Bloomberg



*Net dividends reinvested

Asset Class Yields Relative to History





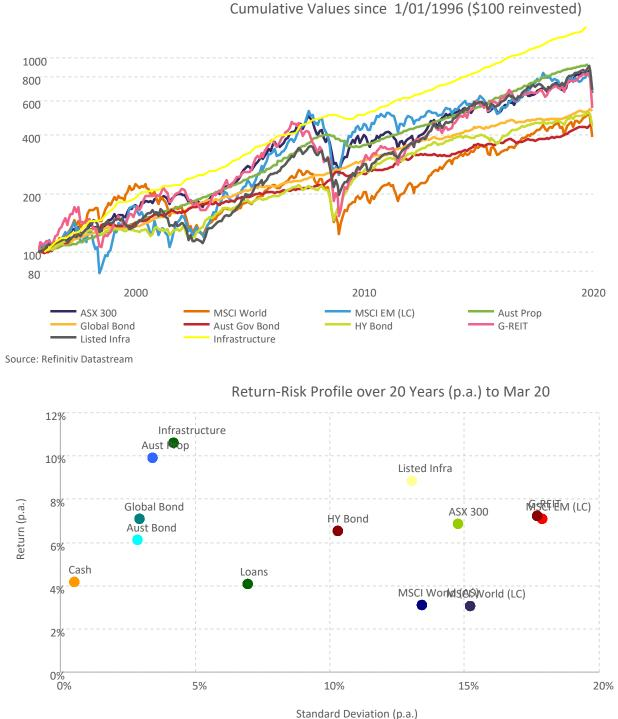
Asset Class Long-Term Returns



Source: Refinitiv Datastream



Asset Class Long-Term Returns



Source: Refinitiv Datastream



Frontier Advisors

Level 16, 222 Exhibition Street Melbourne, Victoria 3000 Tel: +61 3 8648 4300

www.frontieradvisors.com.au @frontier_adv

Frontier does not warrant the accuracy of any information or projections in this paper and does not undertake to publish any new information that may become available. While this information is believed to be reliable, no responsibility for errors or omissions is accepted by Frontier or any director or employee of the company.

The advice in this paper does not take into account investors' particular objectives, financial situation or needs. Investors should consider the appropriateness of the contents of this paper in light of these matters and seek individual advice prior to taking action on any of the issues raised in this paper or making any investment decisions. Investors should obtain and read the applicable Product Disclosure or Information Statement before making a decision on acquiring any financial products. Frontier Advisors Pty Ltd does not provide taxation advice and investors should seek their own independent taxation advice from a registered tax agent.

ACN 074 287 406 AFS Licence No. 241266

© Frontier Advisors

